## **Current Licensee Log-In Instructions**

## **Supported Browsers**



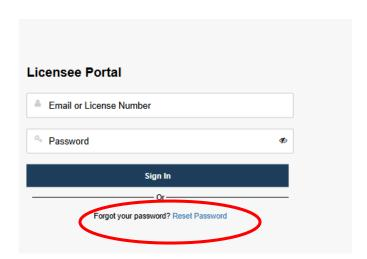






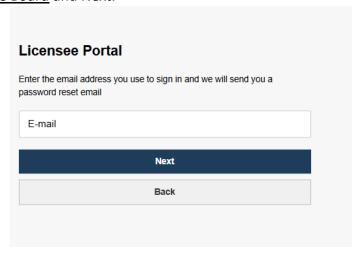
- 1. Please select the following link: <a href="https://chirobd.nv.gov">https://chirobd.nv.gov</a> and select "Licensee Portal" on the board's home page.
- 2. If this is your first time logging in or if you forgot your password select "Reset Password"





3. Enter the email address on record with the Board and Next.

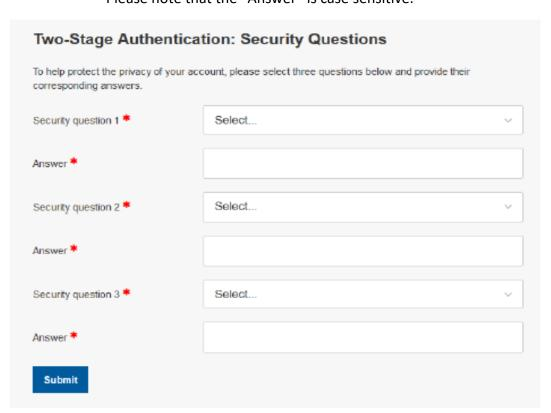




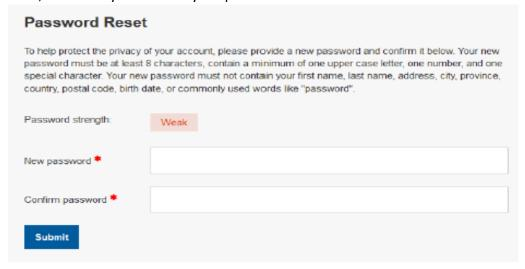
- 4. A temporary password will be emailed to you.
- 5. Go back to the login page and enter your temporary password.

6. You will be asked to set up three security questions or request a one-time access code.

Please note that the "Answer" is case sensitive.



7. Next, it will ask you to reset your password.



8. Thereafter, you are logged in.